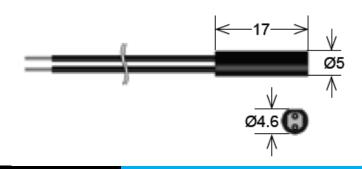


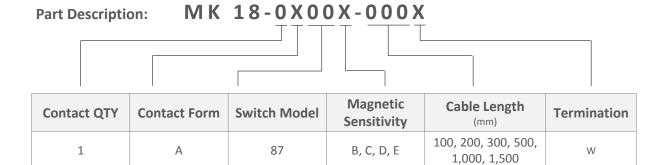
Series Datasheet – MK18 Reed Sensors

www.andiantech.com

MK18 Series Reed Sensors



- Features: Cylindrical Reed Sensor, Choice of Cable Termination & Lengths available, Various Case Sizes
- Applications: Door & Window Contacts, With Magnetic Floats for Water Level Detection, Position Sensing
- Markets: Appliance, Industrial, Security & Others



Customer Options	Switch Model	Unit	
Contact Data	87	Unit	
Rated Power (max.) Any DC combination of V&A not to exceed their individual max.'s	10	W	
Switching Voltage (max.) DC or peak AC	200	V	
Switching Current (max.) DC or peak AC	0.4	А	
Carry Current (max.) DC or peak AC	0.5	А	
Contact Resistance (max.) @ 0.5V & 50mA	150	mOhm	
Breakdown Voltage (min.) According to EN60255-5	0.23	kVDC	
Operating Time (max.) Incl. Bounce; Measured with w/ Nominal Voltage	0.6	ms	
Release Time (max.) Measured with no Coil Excitation	0.05	ms	
Insulation Resistance (typ.) Rh<45%, 100V Test Voltage	10 ⁹	Ohm	
Capacitance (typ.) @ 10kHz across open Switch	0.2	pF	





Series Datasheet – MK18 Reed Sensors

www.andiantech.com

Housing and Cable Specifications			
Housing Material	PBT Glass Fiber Reinforced		
Case Color	Black		
Sealing Compound	Polyurethan		
Cable Typ	Flat Cable		
Cable Material	PVC		
Cross Section (mm²)	2 x 0.14		

Environmental Data	Unit	
Shock Resistance (max.) 1/2 sine wave duration 11ms	50	g
Vibration Resistance (max.)	20	g
Operating Temperature Cable not moved	-30 to 70	°C
Operating Temperature Cable moved	-5 to 70	°C
Storage Temperature	-30 to 70	°C


Glossary Contact Form			
Form A	NO = Normally Open Contacts SPST = Single Pole Single Throw		
Form B	NC = Normally Closed Contacts SPST = Single Pole Single Throw		
Form C Changeover SPDT = Single Pole Double Throw			

Glossary Magnetic Sensitivity							
Sens.	А	В	С	D	Е	F	G
AT	05-10	10-15	15-20	20-25	25-30	30-35	35-40









Handling & Assembly Instructions

- Max torque on housing is 1Nm
- Cable bending-radius is diameter x 15
- Min. bending distance to housing is 5mm
- > Drag mark out of the mounting area forbidden
- > Decrease switching distance by mounting on iron
- Do not use magnetically inductive screws
- > Series resistor recommended for > 5m cable length

