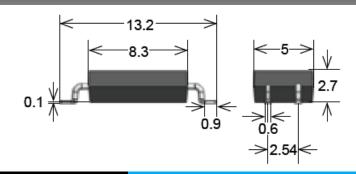


Series Datasheet - MK10 Reed Sensors

www.andiantech.com

MK10 Series Reed Sensors



- Features: Supplied in Tape & Reel, Excellent for Low Power Operations, With Internal Resistor
- > Applications: On/Off Control Switch, Position Detection, Switching Element & Others
- Markets: Appliance, Telecommunication, Security, Medical & Others

Part Description: MK 10-0-000

Magnetic Sensitivity	Resistance Value	
B, C, D, E	Diverse Values available	

Customer Options	Switch Model	I I mit	
Contact Data	80	Unit	
Rated Power (max.) Any DC combination of V&A not to exceed their individual max.'s	10	W	
Switching Voltage (max.) DC or peak AC	170	V	
Switching Current (max.) DC or peak AC	0.5	А	
Carry Current (max.) DC or peak AC	0.5	А	
Contact Resistance (max.) @ 0.5V & 50mA	200	mOhm	
Breakdown Voltage (min.) According to EN60255-5	0.210	kVDC	
Operating Time (max.) Incl. Bounce; Measured with w/ Nominal Voltage	0.6	ms	
Release Time (max.) Measured with no Coil Excitation	0.1	ms	
Insulation Resistance (typ.) Rh<45%, 100V Test Voltage	10 ⁹	GOhm	
Capacitance (typ.) @ 10kHz across open Switch	0.2	pF	



Series Datasheet – MK10 Reed Sensors

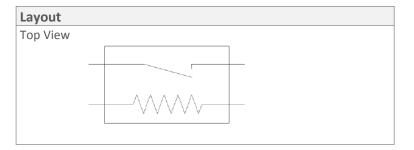
www.andiantech.com


Housing and Lead Specifications		
Housing Material	Mineral Filled Epoxy	
Case Color	Black	
Lead design 2	Flat, bent SMD leads	

Environmental Data		Unit	
Shock Resistance (max.) 1/2 sine wave duration 11ms	50	g	
Vibration Resistance (max.)	20	g	
Operating Temperature	-40 to 130	°C	
Storage Temperature	-55 to 130	°C	
Soldering Temperature (max.) 5 sec. max.	260	°C	

Glossary Contact Form			
Form A	NO = Normally Open Contacts SPST = Single Pole Single Throw		
Form B	NC = Normally Closed Contacts SPST = Single Pole Single Throw		
Form C Changeover SPDT = Single Pole Double Throw			

Glossary Magnetic Sensitivity						
Sensitivity	В	С	D	Е	F	G
AT Range	10-15	15-20	20-25	25-30	30-35	35-40





Handling & Assembly Instructions

- Use proper lead clamping or heat sinking techniques to prevent mechanical and/or heat stress during, soldering, and welding
- Mechanical shock as the result of dropping the reed sensor typically from a distance of greater than 12" may change it's magnetic sensitivity and/or destroy the sensor
- Reflow Soldering Conditions according to JEDEC norm J-STD-020D.1

