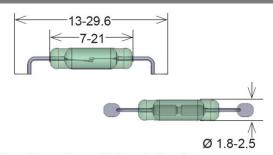


## Series Datasheet – MK23 Reed Sensors

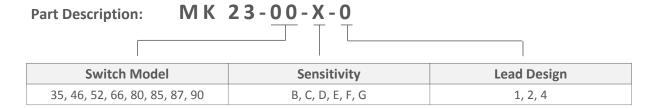
### www.andiantech.com

# MK23 Reed Sensors



Values depend on switch model (xxx)

- Features: Miniature, Close Differential, Long Life Expectancy
- > Applications: Air Conditioning, Gas Metering, Barcode Scanner, Security Panel, Water Flow Gauge & Others
- Markets: Automotive, Telecommunication, Security, Test & Measurement, Household, Medical & Others



<b>Customer Options</b>	Switch Model					Unit			
Contact Data	35	46	52	66	80	85	87	90	Uiiit
Rated Power (max.) Any DC combination of V&A not to exceed their individual max.'s	20	10	50	10	10	100	10	10	W
Switching Voltage (max.) DC or peak AC	200	200	350	200	170	1,000	200	175	V
Switching Current (max.) DC or peak AC	1.0	0.5	0.5	0.5	0.5	1.0	0.4	0.5	А
Carry Current (max.) DC or peak AC	1.25	1.0	2.5	1.0	0.5	2.5	0.5	1.0	А
Contact Resistance (max.) @ 0.5V & 10mA	150	150	150	150	200	150	150	150	mOhm
Breakdown Voltage (min.) According to EN60255-5	0.22	0.225	0.5	0.25	0.21	1.5	0.23	0.2	kVDC
Operating Time (max.) Incl. Bounce; Measured with 40% Overdrive	0.5	0.7	1.1	0.7	0.6	1.1	0.6	0.7	ms
Release Time (max.) Measured with no Coil Excitation	0.1	0.05	0.1	0.05	0.1	0.1	0.05	1.5	ms
Insulation Resistance (min.) RH < 45%, 100 V Test Voltage	10 <sup>10</sup>	10 <sup>9</sup>	10 <sup>10</sup>	10 <sup>10</sup>	10 <sup>9</sup>	10 <sup>10</sup>	10 <sup>9</sup>	10 <sup>9</sup>	Ohm
Capacitance (typ.) @ 10kHz across open Switch	0.3	0.3	0.5	0.3	0.2	0.5	0.2	1.5	pF



## Series Datasheet – MK23 Reed Sensors

### www.andiantech.com

Dimensions (mm) and Lead Specifications					
Overall Length	13.0 – 29.6				
Glass Length	7.0-21.0				
Glass Dia.	1.8 - 2.75				
Lead Dia.	0.3 to 0.6				
Lead design 1	Flat, straight leads for PCB slot mounting				
Lead Design 2	Flat, bent SMD leads (Gull-wing)				
Lead Design 4	Round, bent SMD leads for PCB slot mounting				

<b>Environmental Data</b>	Unit		
Shock Resistance (max.) 1/2 sine wave duration 11ms	50	g	
Vibration Resistance (max.)	20	g	
Operating Temperature	-40 to 130	°C	
Storage Temperature	-55 to 130	°C	
Soldering Temperature (max.) 5 sec. max.	260	°C	


Glossary					
Form A	NO = Normally Open Contacts SPST = Single Pole Single Throw				
Form B	NC = Normally Closed Contacts SPST = Single Pole Single Throw				
Form C	Changeover SPDT = Single Pole Double Throw				

Glossary Magnetic Sensitivity								
Sens.	Α	В	С	D	Е	F	G	
AT	05-10	10-15	15-20	20-25	25-30	30-35	35-40	









## **Handling & Assembly Instructions**

- Use proper lead clamping or heat sinking techniques to prevent mechanical and/or heat stress during, soldering, and welding
- Mechanical shock as the result of dropping the reed sensor typically from a distance of greater than 12" may change it's magnetic sensitivity and/or destroy the sensor
- > Series resistor recommended for >5m cable length

